

# C P1290Y 12V9Ah

The rechargeable batteries are lead-lead dioxide systems. The dilute sulfuric acid electrolyte is absorbed by separators and plates and thus immobilized. Should the battery be accidentally overcharged producing hydrogen and oxygen, special one-way valves allow the gases to escape thus avoiding excessive pressure build-up. Otherwise, the battery is completely sealed and is, therefore, maintenance-free, leak proof and usable in any position.



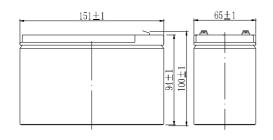
#### Construction

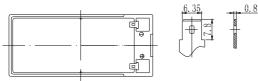
Component	Positive plate	Negative plate	Container	Cover	Safety valve	Terminal	Separator	Electrolyte
Raw material	Lead dioxide	Lead	ABS	ABS	Rubber	Copper	Fiberglass	Sulfuric acid

#### **General Features**

- Absorbent Glass Mat (AGM) technology for efficient gas recombination of up to 99% and freedom from electrolyte maintenance or water adding.
- ☑ Not restricted for air transport-complies with IATA/ICAO Special Provision A67.
- UL-recognized component.
- $\boxtimes$  Can be mounted in any orientation.
- Computer designed lead, calcium tin alloy grid for high power density.
- ☑ Long service life, float or cyclic applications.
- Maintenance-free operation.
- ☑ Low self discharge.
- Case and cover available in both standard and flame retardant ABS.

#### **Dimensions and Weight**





terminal F2

### Technology Parameter

Battery model	CP1290Y						
ominal voltage	12V						
Number of cell	6						
Capacity	20hR(0.45A, 10.5V)	10hR(0.84A, 10.5V)		5hR(1.47A 10.5V)	١,	1hR(6.56A, 9.60V)	
(25 )	9Ah	8.4Ah		7.35Ah		6.56Ah	
Dimensions	Length	Width		Height		Total Height	
Dimensions	151±1mm	65 <b>当</b> mm		94 <b>±</b> mm		100 <b>当</b> mm	
Approx. weight	2.40Kg (5.29 lbs)						
Internal resistance	Full charged at 25 : 19mOhms						
Self discharge	3% of capacity declined per month at 20				(average)		
Operating	Discharg	е	Charge			Storage	
temperature range	-20! 60		-10! 60		-20! 60		
Max. discharge current (25)	135A (5s)						
Short circuit current	450A						
ounoni							

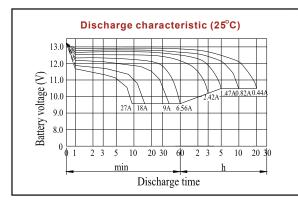
# Discharge Constant Current (Amperes at 77°F25°C)

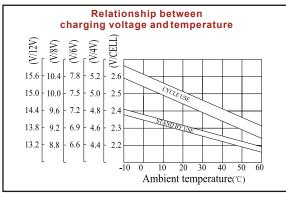
End Point Volts/Cell	5min	10min	15min	30min	1h	3h	5h	10h	20h
1.60V	35.1	25.1	18.8	11.1	6.56	2.51	1.60	0.87	0.47
1.65V	33.6	24.1	17.9	10.7	6.32	2.42	1.56	0.86	0.47
1.70V	32.1	23.0	17.1	10.1	6.08	2.35	1.51	0.85	0.46
1.75V	30.6	22.2	16.1	9.76	5.84	2.29	1.47	0.84	0.45
1.80V	29.3	21.2	15.6	9.12	5.58	2.22	1.40	0.82	0.44

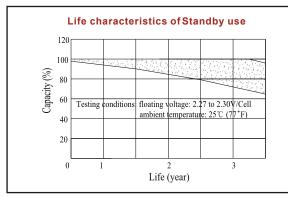
## Discharge Constant Power (Watts at 77°F25°C)

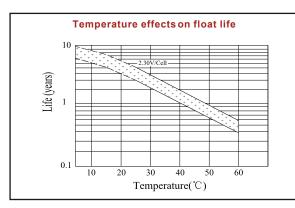
End Point Volts/Cell	5min	10min	15min	30min	45min	1h	2h	3h	5h
1.60V	71.1	45.2	33.1	20.5	15.2	12.0	6.75	4.81	3.24
1.65V	68.5	43.6	32	19.8	14.7	11.6	6.62	4.76	3.21
1.70V	64.2	42.1	31.2	19.0	14.1	11.1	6.52	4.71	3.18
1.75V	61.3	40.6	30.8	18.2	13`.5	10.7	6.36	4.64	3.15
1.80V	57.7	39.2	29.7	17.4	13.1	10.1	6.25	4.60	3.12

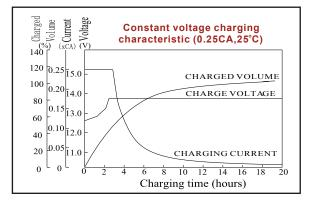


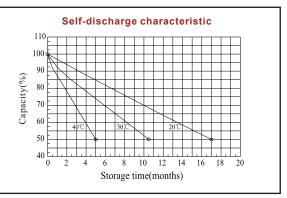


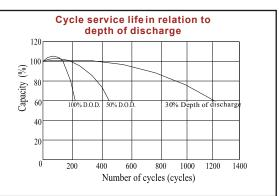


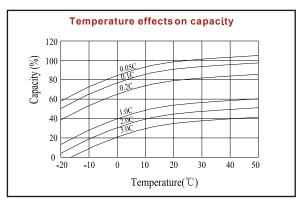












## Shenzhen Center Power Tech. Co., Ltd.

Center Power Industrial Park, Tongfu Industrial District Dapeng Town, 518120 Shenzhen, China Tel: +86-755-8431 8088 Fax: +86-755-8431 8038 Email: sales@vision-batt.com

